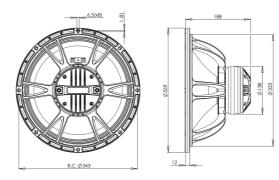




Coaxials - 14.0 Inches



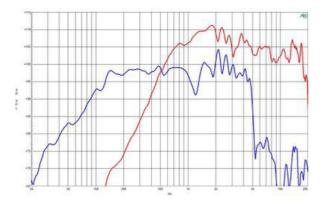


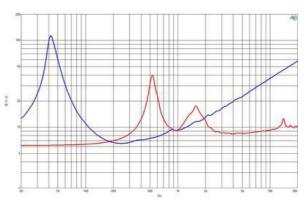
- 800 W continuous program power capacity
- 80° nominal coverage
 45 18000 Hz response
- 100 dB sensitivity
- 50.5 mm (2") HF unit exit diameter
- Single Neodymium magnet assembly











SPECIFICATIONS

PARAMETERS

Re

Qes

Oms

Qts

Vas

Sd

ηo

Xmax

Xvar

Mms

Bl

Le

FBP

Resonance Frequency

Nominal Diameter	355 mm (14.0 in)
Nominal Impedance	8 Ω
Minimum Impedance I	_F 6.5 Ω
Minimum Impedance I	HF 8.2 Ω
Frequency Range	45 - 18000 Hz
Dispersion Angle ¹	80 °
Woofer Cone Treatme	nt WP Waterproof Front Side
Magnet Material	Neodymium Ring

SPECIFICATIONS LF UNIT

LF Sensitivity ²	100.0 dB
LF Nominal Power Handling ³	3 400 W
LF Continuous Power Handli	ng ⁴ 800 W
LF Voice Coil Diameter	76 mm (3.0 in)
LF Winding Material	Copper
LF Flux Density	1.05 T
Former Material	Glass Fibre
Winding Depth	16.5 mm (0.65 in)
Magnetic Gap Depth	9.0 mm (0.35 in)

MOUNTING AND SHIPPING INFO

Overall Diameter	359 mm (14.13 in)
Bolt Circle Diameter	343 mm (13.5 in)
Baffle Cutout Diameter	323 mm (12.72 in)
Depth	188 mm (7.4 in)
Flange and Gasket Thicknes	_{ss} 12 mm (0.47 in)
Net Weight	5.6 kg (12.35 lb)
Shipping Units	1
Shipping Weight	6.9 kg (15.21 lb)
Shipping Box 425x425x224 mm (16	5.73x16.73x8.82 in)

SPECIFICATIONS HF UNIT

HF Sensitivity ⁵	105.0 dB
HF Nominal Power Handling	6 80 W
HF Continuous Power Handl	ing ⁷ 160 W
HF Voice Coil Diameter	75 mm (3.0 in)
HF Winding Material	Aluminium
HF Flux Density	1.8 T
Diaphragm Material	Polyester/Titanium
Recommended Crossover ⁸	1.2 kHz
Inductance	0.14 mH

SERVICE KIT

Service Kit LF	RCK14CXN768
Replacement diaphragm	MMD9028M

Included by -6 dB down points.
 Applied RMS Voltage is set to 2.83V.
 2 hours test made with continuous pink noise signal within the range Fs-10Fs. Power calculated on rated nominal impedance. Loudspeaker in free air.
 Power on Continuous Program is defined as 3 dB greater than the Nominal rating.
 Applied RMS Voltage is set to 2.83V.
 2 hour test made with continuous pink noise signal within the range from the recommended crossover frequency to 20 kHz. Power calculated on rated nominal impedance. Loudspeaker in free air.
 Power on Continuous Program is defined as 3 dB greater than the Nominal rating.
 2 hour test made with continuous pink noise signal within the range from the recommended crossover frequency to 20 kHz. Power calculated on rated nominal impedance. Loudspeaker in free air.
 Power on Continuous Program is defined as 3 dB greater than the Nominal rating.
 12 dB/oct. or higher slope high-pass filter.

45 Hz

5.2 Ω

0.29

8.5

0.28

4.0 %

6.0 mm

8.0 mm

67.0 g

18.4 Txm

1.0 mH

155 Hz

131.0 dm³ (4.63 ft³)

707.0 cm² (109.59 in²)